

Best Valued Portable Depth Sensors for Hydrographic Surveying

200 kHz and 30/200 kHz Transducers with Embedded Signal Processing

Accurate measurement of water depth from 0.4 m to 200 m

- Hydrographic surveying of harbors, waterways and coastal water areas
- · Dredging management operations
- · Mobile field work

What makes Airmar sensors smarter than the rest?

Airmar's patented Smart[™] sensors feature embedded microelectronics that process depth and temperature inside the sensor that can be instantly displayed on any device that accepts NMEA data. EchoRange[™] transfers NMEA 0183 data in real time to a computer via RS422.

Customizable Operation

The EchoRange™ can be successfully operated in most open water applications using the factory default settings. In other applications (such as when deployed in enclosures, or when using multiple devices, or when using with battery power) the user can optimize the EchoRange™ performance by changing one or some combination of the factory default settings.





EchoRange™ Smart™ Sensors

SS510 Single Frequency

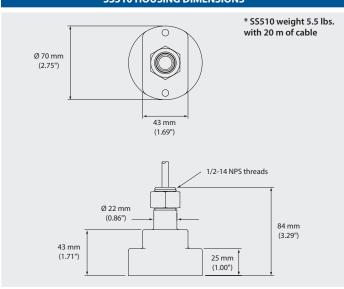


*Echo envelope developer option is also available to OEM's

M195 Dual Frequency

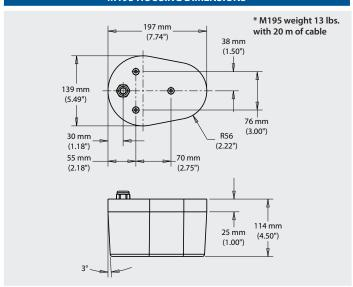


SS510 HOUSING DIMENSIONS



Frequencies	Configuration	Beamwidth (@-3 dB)
200 kHz		9°

M195 HOUSING DIMENSIONS



Frequencies	Configuration	Beamwidth (@-3 dB)	
30 kHz		26°	
200 kHz		9°	

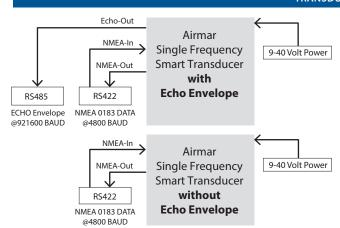
OPERATIONAL CURRENT DRAW

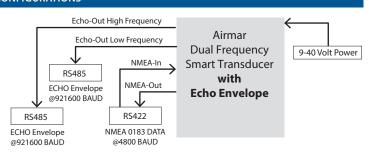
- 9 V peak (during ping) input current: 1 A
- 9 V average input current: 150 mA
- 12 V peak (during ping) input current: 1 A
- 12 V average input current: 150 mA
- 24 V peak (during ping) input current: 600 mA
- 24 V average input current: 100 mA
- 40 V peak (during ping) input current: 400 mA
- 40 V average input current: 50 mA

OPERATIONAL CURRENT DRAW

- 9 V peak (during ping) input current: 2 A
- 9 V average input current: 400 mA
- 12 V peak (during ping) input current: 1.7 A
- 12 V average input current: 300 mA
- 24 V peak (during ping) input current: 800 mA
- 24 V average input current: 200 mA
- 40 V peak (during ping) input current: 600 mA
- 40 V average input current: 150 mA

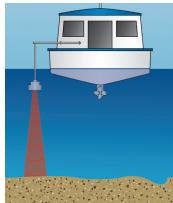
TRANSDUCER CONFIGURATIONS






ACCURACY (Based on tank testing)					
Actual	Reported	Difference	%		
3.05 m	3.07 m	+0.02 m	99.33%		
4.57 m	4.59 m	+0.02 m	99.56%		
5.79 m	5.82 m	+0.03 m	99.48%		

Note: A minumum test tank of 50 galllons is recommended as smaller tanks may induce reverberation and interfere with measurements.







Fixed mount scour monitoring

Mounting options:

any size vessel

- Portable mount for installation on survey poles
- · Internal or external hull mount

Exclusive to OEM's Only — **Echo Envelope Developer Option**

In addition to the bi-directional NMEA 0183 interface, a secondary transmit only interface with a proprietary protocol using RS485 is available to OEMs. The user can obtain detailed echo envelope data which may be displayed as an analog waveform.

The echo envelope is a 900-point time-series of the echo amplitude. By analyzing the shape of the echo envelope, information indicative of the seafloor type is revealed.

SPECIFICATIONS				
NMEA 0183* Standard Outpu	ut Sentences			
Power output from transmitter:	100 W			
Reverse polarity protection:	Yes			
Power supply voltage:	9 – 40 VDC, Regulated			
Average current draw:	300 mA @ 12 V for 30/200 kHz 150 mA @ 12 V for 200 kHz			
NMEA 0183 Baud Rate:	4800 (Default)			
Full Auto mode data output rate:	From 0.1 to 25 sec/interval			
Manual mode:	Output rate equal to ping rate			
Flash reprogrammability:	Using boot loader with encryption			
Operating temperature range:	-5C to +60C			
Storage temperature range:	-30C to +70C			
CE certification:	Marine standard IEC60945			
Minimum depth reading:	0.4 m, limited in manual mode			
Maximum depth reading:	200 m, limited in manual mode			
Depth display resolution:	1 cm			
Depth accuracy:	99.46% at full range (see accuracy table for more info)			
Submersible:	to 10 m			
Housing type offered:	M195: 30/200 kHz SS510: 200 kHz			
Temperature Sensor:	10k ohm +/-0.05C accuracy			
Temperature resolution:	0.1C			
Power and data cable:	ER SS510: C304, 4 twisted pairs with TPR jacket ER* M195: C314, 5 twisted shielded pairs with extreme grade urethane jacket ER* SS510: C316, 4 twisted shielded pairs with extreme grade urethane jacket			
Maximum cable length:	20 m			
Connector:	None			
Sounding rate:	In full auto mode, sounding rate is variable with depth, in manual mode, sounding rate is configurable up to 10 times per second. Data output rate and ping rate are the same in manual mode, one ping produces one depth output. In full auto mode, data output rate is configurable (0.1 to 25 seconds per interval)			

 ${}^*\text{NMEA 0183} is a serial data bus standard communications protocol that permits different types of electronic equipment to communicate. For more information visit www.nmea.org.$

Contact navsurvey@airmar.com for more information.

To request EchoRange™ Application Notes (3 pages), email with 'EchoRange™ App Notes' in the subject line.









www.airmar.com

©2020 Airmar Technology Corporation

EchoRange_rG 8/24/20

As Airmar constantly improves its products, all specifications are subject to change without notice. All Airmar products are designed to provide high levels of accuracy and reliability, however they should only be used as aids to navigation and not as a replacement for traditional navigation aids and techniques. EchoRange $^{\mathtt{m}}$ and Smart $^{\mathtt{m}}$ $Sensors\ is\ a\ trademark\ of\ Airmar\ Technology\ Corporation.\ Other\ company\ or\ product$ names mentioned in this document may be trademarks or registered trademarks of their respective companies, which are not affiliated with Airmar.

